

Flight Following/ADS-B Report Out



FAA Traffic Count

Total Operations from 01/01/2023 through 03/31/2023.

	INS	TRUME	ENT C	PER	ATIONS	CLAS					
Airport	AC	AT	GA	ΜI	TOTAL	AC	AT	GA	ΜI	TOTAL	GTOT
					6129					489	6618



FAA Traffic Count

Total Operations from 01/01/2023 through 03/31/2023.

	INST	RUM	IENT	OPER	RATIONS	CLAS					
Airport	AC	AT	GA	ΜI	TOTAL	AC	AT	GA	MI	TOTAL	GTOT
2LS	0	1	0	0	1	0	0	1	0	1	2



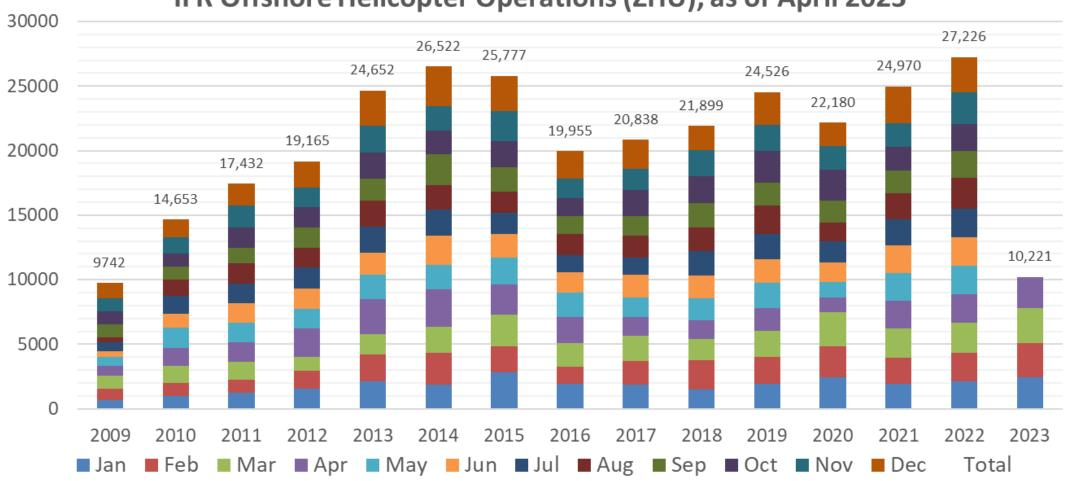
FAA Traffic Count

Total Operations from 01/01/2023 through 03/31/2023.

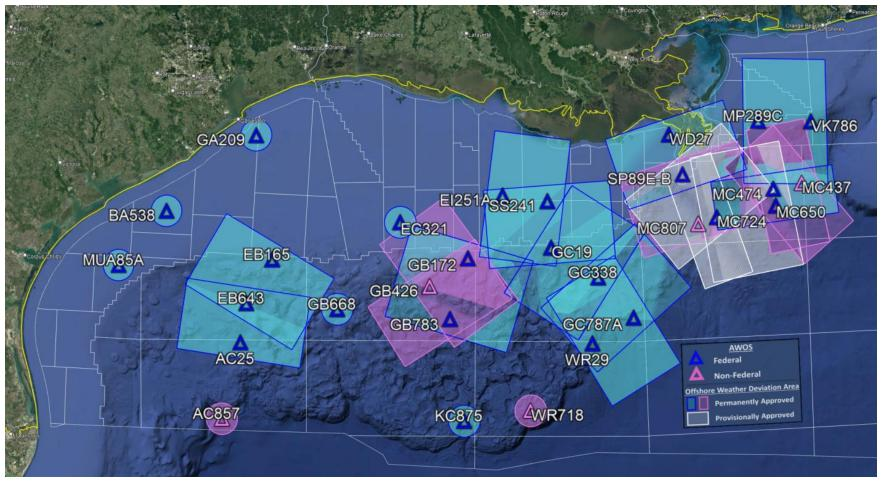
IS	RATIONS	ATIONS									
L GTOT	TOTAL	MI	GA	AT	AC	TOTAL	MI	GA	AT	AC	Airport
16 1754	146	3	51	92	0	1608	1	178	1429	0	GAO



IFR Offshore Helicopter Operations (ZHU), as of April 2023



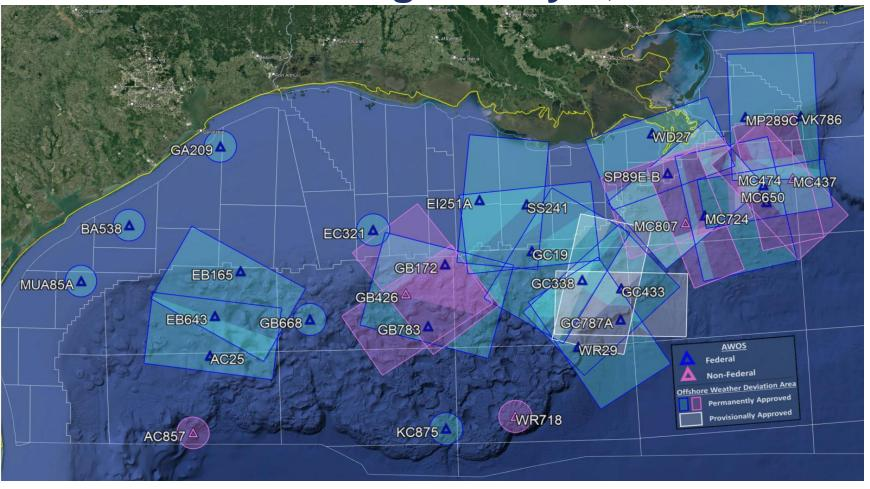
AWOS Coverage – January 18, 2023



▲ Out of service due to hurricane damage (none) Federal AWOS in Operation*: 24/24

*Additional AWOS may be temporarily out of service due to required maintenance

AWOS Coverage – May 8, 2023

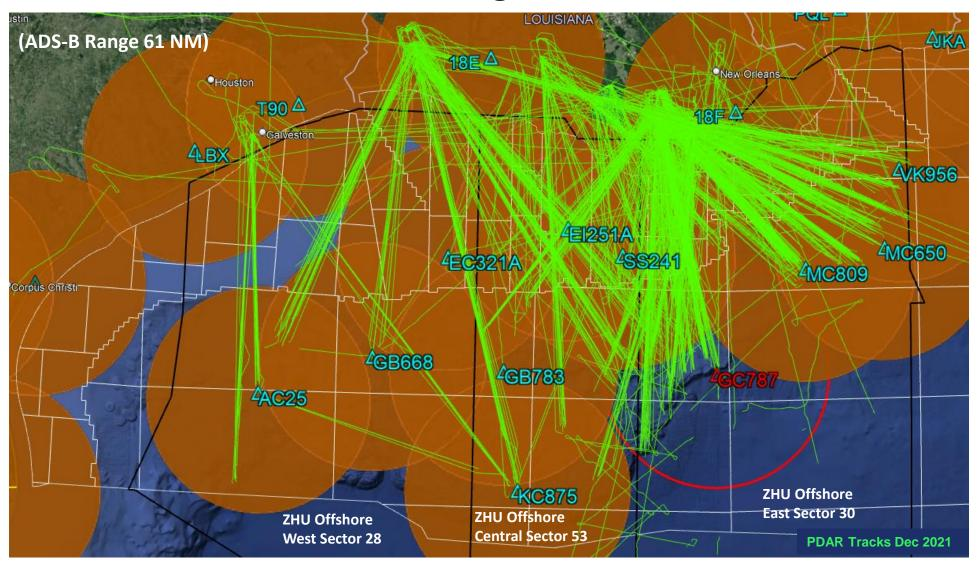


▲ Out of service due to hurricane damage (none)

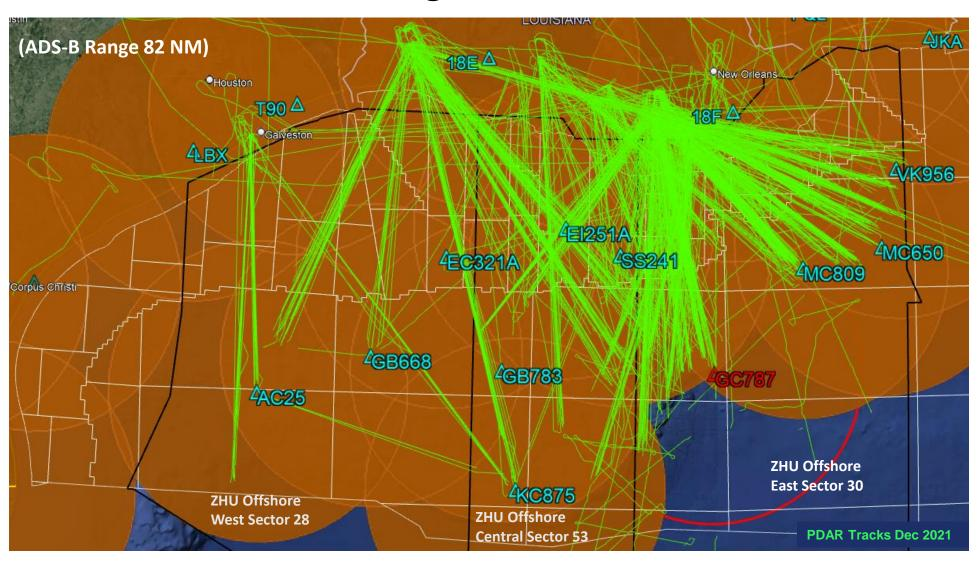
Federal AWOS in Operation*: 25/25

*Additional AWOS may be temporarily out of service due to required maintenance

Current ADS-B Coverage 1500' MSL



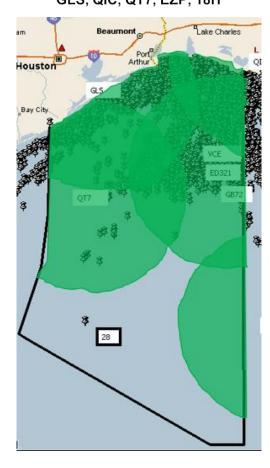
Current ADS-B Coverage 3000' MSL



VHF Comm Coverage 3,000' MSL

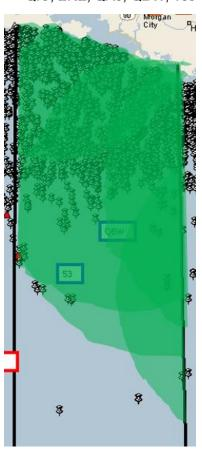
Offshore West /S28

GLS, QIC, QT7, EZP, 18H



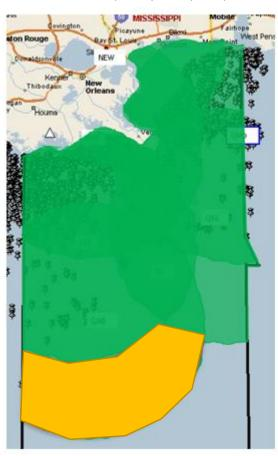
Offshore Central / S53

QIC, EKE, QA8, QBW, 18J



Offshore East / S30

GAO/GNI*, QA8, QVO, QIG, 18J



Projected AWOS Losses within 5 Years

- 1. Alaminos Canyon 25
- 2. East Breaks 165 Seeking additional options
- 3. East Breaks 643A
- 4. East Cameron 321A
- 5. Garden Banks 668
- 6. Garden Banks 783
- 7. Mustang Island 85A
- 8. Main Pass 289C

- = No replacement identified, <u>seeking replacement suggestions</u>
- = Replacement not planned
- = Possible replacement identified



CPDLC Discussion
HSAC Frequency Changes